Mitutoyo

SURFACE MEASUREMENT

SOPHISTICATED, POWERFUL AND ECONOMICAL: SURFACE MEASURING MACHINES FROM MITUTOYO.





It's your job to deliver quality!

Precise surface testing requires in-depth technological expertise. As the world's most diversified supplier of production measuring technology, Mitutoyo sets the standard in knowledge and experience in its field. A carefully structured range of sophisticated solutions for modern surface measurement has been put together in this brochure. Users with difficult requirements will find here the right configuration for the perfect measurement of roughness and waviness in production and laboratory.

This brochure gives an overview of the multi-faceted Mitutoyo range of surface testing machines – from practical hand-held portable units through to stand-alone reference plane measuring systems that set the standard in their class. It will provide you with a fast, reliable and efficient guide to the best solution for your particular surface measuring requirements. More detailed machine-specific brochures will give you further guidance on configuring the system of your choice, the wide range of available accessories and the impressive range of software.

Whichever system you choose: a coordinate measuring machine from Mitutoyo means that you can draw on the experience, competence and performance of a world-leading measurement technology specialist, and on customer-focused service that will not fail to impress.

Mitutoyo: top of the class in measurement technology





We'll help you achieve this goal, with top-class user and task-oriented surface measurement technology.

	Model	Description
systems	SURFTEST SJ-210	The portable solution for precise, effective and uncomplicated surface testing in the production environment. With a large, easily legible 2.4" (6 cm) color graphic LCD for the clear representation of measurement values.
Skidded systems	SURFTEST SJ-310	Portable surface testing instrument with touch-sensitive operation panel and integral printer. For rapid portable measurement in the production environment.

Model	Description
SURFTEST SJ-410	Machines that can be used as portable or stationary units. For portable reference plane measurement of surface roughness and waviness as well as contact area ratio and amplitude distribution.
SURFTEST SJ-500	Practice-relevant diversity for test room and laboratory. Economically efficient reference plane tester for portable and stationary use with an impressive range of features and excellent standard software.



SURFTEST SJ

Features

- Intuitive menu navigation
- High-resolution detector with broad measuring range
- Removable traverse unit for measurements where space is restricted
- Standard USB, RS232C, SPC interfaces
- Intuitive menu navigation
- 5.7" (14,5 cm) color graphic LCD
- 10 different measurement conditions can be stored internally; up to 500 with optional SD card
- 16 languages supported

Model	Traverse Stand	
SJ-210	17.5 mm	optional

SJ-310	17.5 mm	optional

Features

- Intuitive menu navigation
- 5.7" (14,5 cm) color graphic LCD
- Analysis of primary profile (P), roughness profile (R), filterd waviness (W)
- 16 languages supported

Model	Traverse	Stand
SJ-411	25 mm	ontional
SJ-412	50 mm	optional

- Top quality ceramic axis
- Measuring head can swivel 90° for transverse measurement
- Analysis of primary profile (P), roughness profile (R), filterd waviness (W) and geometric characteristics
- TFT color display (touch screen)
- USB, RS-232C, SPC interfaces

SJ-500	50 mm	optional
S1-500P	50 mm	ontional



Complex reference plane in the Surftest SV series

	Model	Description
	SURFTEST SV-2100	Stationary reference plane for capturing primary, roughness and waviness profiles and geometric characteristics. The series comprises models with manual and servo-powered columns.
rstems (skidless)	SURFTEST SV-3200	Stationary reference plane measuring system for sophisticated measuring tasks to capture primary, roughness and waviness profiles in the test room. FORMTRACEPAK software for control of all servo-powered axes and comprehensive analysis of surface measurements.
Reference plane systems (skidless)	SURFTEST SV-3000CNC	High performance measuring system belonging to the MITUTOYO CNC EXTREME series. The stationary reference plane system is designed for sophisticated measuring tasks to capture primary, roughness and waviness profiles fully automatically. All axes are servo powered.
Re	SURFTEST SV-M3000CNC	High performance measuring system belonging to the MITUTOYO CNC EXTREME series. Fitted with a moving/measuring column, this reference plane system is designed for sophisticated measuring tasks to capture primary, roughness and waviness profiles fully automatically. All axes are servo powered. At the same time, they can be positioned at high speed.



SURFTEST SV

Features

- Ceramic guideway with 100 mm measuring range
- Measuring head can swivel 180° for top/bottom measurement
- Analysis of primary profile (P), roughness profile (R), filterd waviness (W) and geometric characteristics
- TFT color display (touch screen)
- USB, RS-232C, SPC interfaces

			1.1	400					
•	Ceramic	guidewa	y with	100	mm	or 200	mm	measuring	range

- Servo powered column with ABS scale
- Measuring head with collision protection
- Forward travel with angle adjustment
- High positioning speed
- FORMTRACEPAK software
- Analysis of primary profile (P), roughness profile (R) and filterd waviness (W)
- Different detector holder as option
- Optional accessories like DAT unit and 3D/Y-axis
- Z2 up to 700 mm
- Ceramic guideway with 200 mm measuring range
- Servo-powered axes can be positioned simultaneously
- Collision protection
- Highest positioning speed
- Standard model with stand and active vibration damping system
- FORMTRACEPAK software
- Analysis of primary profile (P), roughness profile (R) and filterd waviness (W)
- Ceramic guideway for forward travel
- Servo-powered axes can be positioned simultaneously
- Collision protection
- Highest positioning speed
- Standard model with stand and active vibration damping system
- FORMTRACEPAK software
- Analysis of primary profile (P), roughness profile (R) and filterd waviness (W)

Model	Traverse	adjustment (servo powered)	Base plate dimensions
SV-2100M		350 mm	
SV-2100M4P*		330 111111	600 x 450 mm
SV-2100S	100 mm	350 mm	000 X 430 IIIII
SV-2100H		550 mm	
SV-2100W		550 111111	1000 x 450 mm

112:24

^{*} manual

SV-3200S4		300 mm	600 x 450 mm
SV-3200H4	100 mm	500 mm	600 x 450 mm
SV-3200W4	100 mm	500 mm	1000 x 450 mm
SV-3200L4		700 mm	1000 x 450 mm
SV-3200S8		300 mm	600 x 450 mm
SV-3200H8	200 mm	500 mm	600 x 450 mm
SV-3200W8	200 11111	500 mm	1000 x 450 mm
SV-3200L8		700 mm	1000 x 450 mm

SV-3000SCNC	200 mm	300 mm	750 x 600 mm
SV-3000HCNC	200 111111	500 mm	750 X 000 IIIIII

SV-M3000CNC 200 mm 500 mm with 800 mm measuring Y axis (movable column)



SJ-210 and SJ-310 Portable unit.

Porta

SJ-210

Detector stroke: 360 µm Traverse: 17.5 mm







Main menu

2010/09/19	(M) () (II)
ISO1997	0.5 mm/s
λο 0.8	x5
Ra	OK
9	050
۷.	770
	μm

Parameter display Ra with tolerance evaluation

SURFTEST SJ-210 With 2.4" (6,0 cm) color graphic LCD

- Intuitive menu navigation
- Measurement execution by single key operation
- Sturdy workshop design
- User friendly 2.4"(6,0 cm) color graphic LCD
- Display direction rotatable
- Support for EN ISO, VDA, ANSI, JIS, R-Motif
- Traverse: 17.5 mm
- The detachable drive unit gives excellent flexibility, especially when working space is restricted
- High capacity battery allows up to 1000 measurements without recharging
- Storage of 10 measurement conditions
- Automatic calibration function
- Micro SD card, USB Interface
- Two device variants cover an overall 21 languages
- Easy recalculation function
- 3 different models expand the range of application
- mm or mm/inch models



Extract from the wide range of parameters

Rz1max, Rmax (VDA), Ra, Rz, Rt, Rmr, Rmr(c), RSm, Rk, Rpk, Rvk Motif: R, Rx, AR









Powerful, portable unit for precise, uncomplicated measurement in workshop and production environment – directly on the machine, directly on the workpiece



SJ-310

Detector stroke: 360 µm Traverse: 17.5 mm



SURFTEST SJ-310 With 5.7" (14,5 cm) color graphic LCD

- Intuitive menu navigation
- Touch sensitive operation panel
- Complies with many industry standards like EN ISO, VDA, ANSI, JIS as well as customized
- 10 different conditions can be stored inside the SJ-310, up to 500 with optional SD-card
- Colored tolerance judgment
- 2 different evaluation conditions within 1 measurement
- Each function separately protectable by password
- 16 languages supported
- Integrated printer



Drive units SJ-210/SJ-310

Standard



R-type



S-type (Traverse: 5.6 mm)

S-type drive unit for transverse scanning for SJ-210/SJ-310

The S-type drive unit is designed to enable transverse scanning; for example, measuring a shrouded bearing surface in the axial direction rapidly and reliably. The transverse scanning function simplifies surface-roughness measurement even in very restricted areas, which has hitherto been a problem for conventional measuring units limited to longitudinal scanning.



Software USB Communication Tool is available as a free download on **www.mitutoyo.eu**

Extract from the wide range of parameters

Rz1max, Rmax (VDA), Ra Rz, Rt, Rmr, Rmr(c), RSm RK, RpK, RvK, A1, A2 Mr1, Mr2, etc. Motif: R, Rx, AR, etc.



SJ-410: Rapid, portable reference plane measurement of surface roughness and waviness. On site and on the move, stationary or portable.

SJ-410

Detector stroke: 800 µm Traverse: 25 mm (SJ-411) 50 mm (SJ-412)

SURFTEST SJ-410

With automatic compensation for radius and inclination

- 5.7" (14,5 cm) color graphic LCD
- Easy & intuitive to navigate through measurement conditions, results and analysis graphics
- Touch sensitive operation panel
- Skidless detector to measure primary profile (P), roughness profile (R), filtered waviness profile (W) and more
- Complies with many industry standards like EN ISO, VDA, ANSI, JIS as well as customized
- 10 different conditions can be stored inside the SJ-411 / SJ-412, up to 500 with optional SD-card
- Colored tolerance judgment
- 2 different evaluation conditions within 1 measurement
- Each function separately protectable by password
- 16 languages supported
- Integrated printer
- Optionally auto set unit as well as X-axis adjustment and digital leveling unit





Touch-sensitive display



With optional auto set unit


Extract from the wide range of parameters

Rz1max, Rmax (VDA), Ra, Rz, Rt, Rmr, Rmr(c), RSm, Rk, Rpk, Rvk Pt, Pa, Pz Wt Motif: R, Rx, AR, W, Wx,

AW, Wte









Software USB Communication Tool is available as a free download on **www.mitutoyo.eu**



ationary or portable





SJ-500: Peak performance for portable use

SJ-500

Detector stroke: 800 µm Forward travel: 50 mm

Presentation of roughness result

District.	MINIS	Paradica							
JIMM.	100	63	N.					20.	
DOW.	100		566		100		In		
mac							No.		
Digar	363				34	best			
100	2940		-16	100	210	**	88	M	
(MC5)	Hele	780	670						
No.		154	ili j	Dated 4	6				
le i					ı	100	ES.		

Selection of indicators

				The state of the s
Pleat	10	***	Arrow .	ON .
Sept.	800	- 10		Downard
he bear	ESC			OFF
- 70	OFF		Seem fall	ON
aldelen	ON		Oa he he	*:
	0.0			

Definition of measurement variables

Extract from the wide range of parameters

Rz1max, Rmax (VDA), Ra, Rz, Rt, Rmr, Rmr(c), RSm, Rk, Rpk, Rvk Pt, Pa, Pz1max Wt Motif: R, Rx, AR, W, Wx, AW, Wte

Software USB Communication Tool is available as a free download on **www.mitutoyo.eu**

SURFTEST SJ-500

Reference plane measuring system for analyzing:

- Roughness profile
- Waviness profile
- Primary profile
- Evaluation of geometric characteristics
- Suitable for portable and stationary use
- Ceramic straightness guide
- Straightness deviation 0.2 µm / 50 mm
- Height adjustment (parallel adjustment) of the detector system over 15 mm
- The detector system can be mounted laterally for transverse measurement
- Automatic calibration function
- Detector stroke 800 µm
- Storage of up to 10 measurement variables
- Integrated statistics function
- User friendly display and simple operation

Equipped with a 7.5" (19 cm) high-resolution TFT color display with touch screen for user friendly and simple operation.

Secure positioning

A joystick integrated into the control unit allows secure and rapid positioning of the detector. Manual fine adjustment using the hand wheel to finely position the detector, for example when measuring small bores.

Extensive choice of analysis options

46 surface parameters are available to analyze surface roughness (e.g. Rmax, Rz1max), together with a wide range of form analyses, such as: radius, angle, and coordinate difference.









SURFTEST SJ-500



SURFTEST SJ-500P PC model with Software FORMTRACEPAK

FORMTRACEPAK offers total support for measurement system control, surface roughness analysis, even small contour analysis and inspection reports.



Surftest SV-2100

SV-2100M

Detector stroke: 800 µm Forward travel: 100 mm

| Column | C

Presentation of roughness result



Joystick activation

MACHINE OF STATE	TEN **
M0000 to	M27730
emma a	7,63
1127040 c	
TO HITMOIL	BUTTO

Retrieval of up to 10 measurement variables

(Minist)	NITTE	Searce:						
MINI		1	(No					36
District			84		All		Bb.	
min.			뾜				1	
met.					M	Section	No.	
465	-		18.	88	243	412	11	46
30 (2)	PRIX	16						
Inc		201	ini (meri A	0			
BENN		=	100			10.0	III	

Selection of indicators

Extract from the wide range of parameters

Rz1max, Rmax (VDA), Ra, Rz, Rt, Rmr, Rmr(c), RSm, Rk, Rpk, Rvk; Pt, Pa, Pz1max; Wt Motif: R, Rx, AR, W, Wx, AW, Wte

SURFTEST SV-2100M (semi-automatic)

Reference plane measuring system with manual height adjustment for analyzing

- Roughness profile
- Waviness profile
- Primary profile
- Evaluation of geometric characteristics

User friendly display and simple operation

• Equipped with a 7.5" (19 cm) high-resolution TFT color display with touch screen for user friendly and simple operation.

Secure positioning

A joystick integrated into the control unit allows secure and rapid positioning of the detector.
 Manual fine adjustment using the joystick to finely position the detector, for example when measuring small bores.

Extensive choice of analysis options

• 46 surface indicators are available to analyze surface roughness (e.g. Rmax according to VDA), together with a wide range of analyses, such as: radius, angle, steps and coordinate difference.

Thermal printer

• Integrated high-speed printer with high graphic resolution.

SURFTEST SV-2100M4P

PC model with Software FORMTRACEPAK

 FORMTRACEPAK offers total support for measurement system control, surface roughness analysis, even small contour analysis and inspection reports.





SURFTEST SV



as a free download on www.mitutoyo.eu



Stand-alone performance: stationary reference plane system setting standards in test room and laboratory analysis.

SV-3200

Detector stroke: 800 µm 100 mm Traverse:

200 mm

SURFTEST SV-3200

The high-end solution for the most exacting demands in surface testing

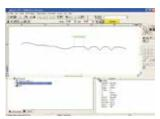
- Measurement of primary profile (P), roughness profile (R) and filtered waviness (W)
- Automatic calibration function
- Detector stroke 800 um
- Traverse 100 or 200 mm
- Setting up of very small cut-off possible (0.025 mm)
- Ceramic guideway
- Wide range of styli available for various measurement tasks
- Simple exchange of styli
- Wide range of accessories
- ABS scale in Z2 axis
- High-speed positioning
- Collision prevention
- Software FORMTRACEPAK supports CNC functions
- Additional axis available at any time
- Z1 up to 700 mm

• Different detector holder as option

• 3D/Y-axis as option



Compensation function



FORMTRACEPAK calculation area for a contour



Detector holders



S-3000 Standard



S-3000 C Crankshaft



S-3000 CR Crankshaft + upward/downward



S-3000 MR upward/downward + 100 mm extension

id-alone






CNC measuring system

SV-3000CNC

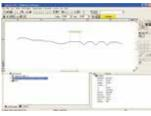
Detector stroke: 800 µm Forward travel: 200 mm



Analysis screen



Compensation function



FORMTRACEPAK calculation area for a contour

SURFTEST SV-3000CNC

The system offers the same impressive features as the SV-3200 basic model but enhanced with innovative CNC technologies – coupled with the tangible cost benefits of standard production.

At last: high precision surface measurement can be incorporated cost efficiently straight into rapid production processes.

Additional capabilities are provided for quick use in a CNC manufacturing environment, such as the ability to use six different axes, or full collision protection.

- High-speed positioning up to 200 mm/s
- Ceramic X-axis guideway, straightness deviation 0.5 μm/200 mm
- As many as 6 axes can be operated simultaneously.
- Standard model equipped with active vibration damping system
- High performance FORMTRACEPAK software for controlling all axes and analyzing primary profile (P), roughness profile (R) and filtered waviness (W)


Additional axis




Y-axis



Theta '



Theta 2







SURFTEST SV






CNC measurement system with measuring column

SV-M3000CNC

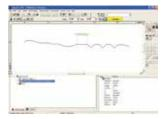
Detector stroke: 800 µm Forward travel: 200 mm Y-axis measurement range: 800 mm



Analysis screen



Compensation function



FORMTRACEPAK calculation area for a contour

SURFTEST SV-M3000CNC

This system offers all the outstanding features the Surftest SV-3000 CNC basic model.

Special feature: This high precision surface roughness measuring instrument is equipped with a movable measuring Y axis. The entire Z2 axis can move in Y direction of measurement when measuring large work pieces, for example. Allowing measurements to be performed over a large area at points that are otherwise difficult to access, even on large workpieces.

Positioning speed is an astonishing 200 mm/s. The straightness of the Y axis is excellent: 2 μm / 800 mm and 0.5 μm / 50 mm.

- Fully automatic measurement of complex components
- Measuring Y axis (movable column) over 800 mm
- Equipped with active vibration damping system
- Optionally available with rotation detector unit (for top, bottom and lateral measurements)
- High performance FORMTRACEPAK software for controlling all axes and analyzing roughness, waviness and primary profiles









SURFTEST SV







SOFTWARE



Extension module

MeasurLink

Module for managing statistical measurement data and analyzing and storing measurement data.

FORMTRACEPAK

FORMTRACEPAK performs the following tasks:

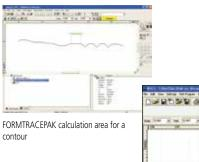
- Control of all servo-powered axes
- Definition of measurement variables
- Analysis of primary profile (P) roughness profile (R), waviness profile (W)
- Wide choice of indicators for each respective profile
- Definition of tolerance limits
- Automatic part program sequence
- Automatic calibration
- Creating test reports
- Export and archiving of results
- Contour measurement features within range of stylus



Analysis screen



Machine Contro





Part program selection from pull-down menu

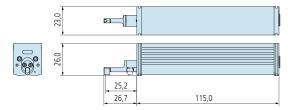


Sample accessories for skidded systems and styli for reference plane systems

Skidded systems

Standard drive unit For SJ-210/SJ-310

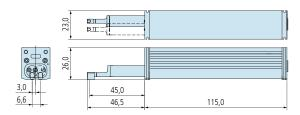
Basic model for standard traverse direction





Transverse drive unit For SJ-210S/SJ-310S

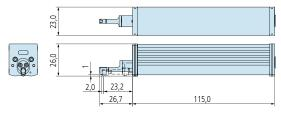
The S-type drive unit is dedicated to measurements in the Y direction (orthogonal to the standard direction of measurement).





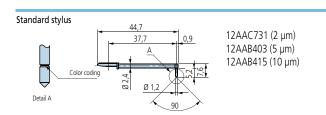
Lifting drive unit For SJ-210R/SJ-310R

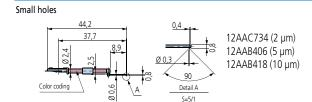
The R-type drive unit is designed for measurements where it is necessary to lift the stylus from the measured surface before and after measurement.



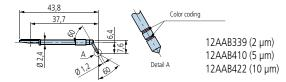
The stylus tip is not touching the work piece at the start of measurement. Once measuring begins, the detector lowers the stylus onto the surface of the workpiece and the traverse begins. Once measurement is complete, the stylus initially remains on the surface of the work piece. The detector is raised from the workpiece surface during the return traverse and before the measurement start position is reached.

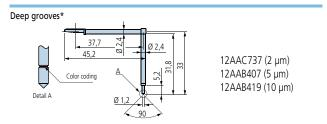
Styli (Extract from the wide range of skidless styli)

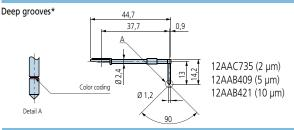




Gear tooth systems








^{*}Measurement force is not guaranteed if this stylus is used. Tip angle 60° for tip radius of 2 um

Tip angle 90° for tip radius of 5 μm or 10 μm



Whatever your challenges are, Mitutoyo supports you from start to finish.

Mitutoyo is not only a manufacturer of top quality measuring products but one that also offers qualified support for the lifetime of the equipment, backed up by comprehensive services that ensure your staff can make the very best use of the investment.

Apart from the basics of calibration and repair, Mitutoyo offers product and metrology training, as well as IT support for the sophisticated software used in modern measuring technology. We can also design, build, test and deliver bespoke measuring solutions and even, if deemed cost-effective, take your critical measurement challenges in-house on a sub-contract basis.



Find additional product literature and our product catalogue

www.mitutoyo.eu

Note: All our product details, in particular the illustrations, drawings, dimensional and performance details and other technical specifications contained in this publication are to be considered to be approximate average values. To this extent, we reserve the right to make changes in design, technical data, dimensions and weight. Our specified standards, similar technical rules and technical specifications, descriptions and illustrations of the products are correct at the time of printing. The current version of our general terms and conditions also apply. Only offers which we have submitted can considered to be definitive.



Mitutoyo Europe GmbH

Borsigstraße 8-10 41469 Neuss

Tel. +49 (0) 2137-102-0 Fax +49 (0) 2137-102-351

info@mitutoyo.eu www.mitutoyo.eu