

MISCAN VISION SYSTEM

VISION MEASURING MACHINE WITH MICRO-FORM SCANNING PROBE





Highly accurate autonomous scanning covering micro-form workpieces

Newly developed **MPP-NANO** probe on which styli as small as 125 µm diameter can be mounted achieves autonomous scanning of fine detail. Using the observation camera, the approach to the workpiece can be easily performed while also checking for dirt and scratches on the workpiece.

Vision measurement functions provide high level performance

Uses the same image head as the Quick Vision series, the best-selling vision measuring system. Also equipped with the same optical system as the Quick Vision, multiple lighting functions and excellent evaluation software to provide high performance.


Vision Measuring Machine with Micro-Form Scanning Probe

MiSCAN Vision System





Measuring machine well suited to micro-form measurement

Ideal hybrid measuring machine with vision head and scanning probe (MPP-NANO, SP25M). The image head enables precise positioning and targeting measurement even in shrouded locations where visual checking is difficult.



For the MPP-NANO stylus, an observation unit is available as an option. Even when using the extra small 0.125-mm-diameter stylus, checking on the monitor enables a safe approach to the measuring point.





A magnetic kinematic joint connection enables easy stylus replacement. Stylus replacement tools, which are in the **MPP-NANO** stylus tool kit, are supplied as standard.





Examples of micro-form measurement achieved with the MiSCAN Vision System and MPP-NANO




Microscopic gear teeth


Conventionally, highly efficient scanning of microscopic gear teeth whose module is one or lower has been difficult. However, using the **MiSCAN Vision System** together with the **MPP-NANO** enables this scanning. Simply enter each nominal using GEARPAK, which is the gear teeth evaluation software, to easily evaluate the tooth profile error and tooth trace error.



Module 0.8 master gear measurement



Measurement using the MPP-NANO 0.125-mm-diameter stylus

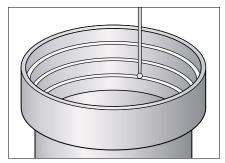


GEARPAK-Cylindrical analysis



Lenses and optical tubes

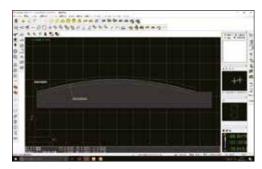
The MiSCAN Vision System and MPP-NANO enables high-accuracy, highly efficient measurement of miniaturizing and evolving optical tubes. The MPP-NANO can measure the contour of high degree aspheric lenses used in the vehicle-mounted camera with high accuracy.



Optical tube



Aspheric-form MPP-NANO measurement




SCANPAK form analysis example



Precision molds

The **MiSCAN Vision System** and **MPP-NANO** enable scanning measurement of microscopic feature detail, such as precision punches and dies, using extra-small-diameter styli, which are available with diameters as small as 0.125 mm.



MPP-NANO mold scanning



Image seen using the stylus observation camera unit



SCANPAK form-analysis example



In recent years, the need for fine-detail processing technology has been increasing rapidly, including the sensing technology essential for vehicle motorization and autonomous driving. Simultaneously, enabling high-accuracy, high-throughput measurement of microscopic form is required. Mitutoyo responded quickly to these needs, and started selling the Micro Form Measuring System UMAP Vision System some time ago. According to the current need for improving productivity, we have developed the MiSCAN Vision System, a measuring system capable of measuring micro form with the MPP-NANO, a small diameter scanning probe.



Precision mechanical parts

The **MiSCAN Vision System** and **MPP-NANO** enable highly efficient, high-accuracy measurement of miniature mechanical parts that improve precision in industrial machinery.



Precision mechanical parts (linear guide)





Image seen using the stylus observation camera unit

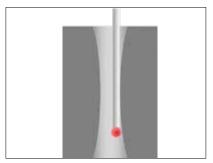


SCANPAK form analysis example



Micro-hole measurement

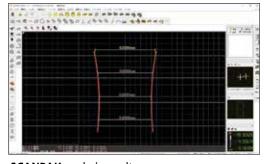
Conventionally, only destructive measurement was possible for the inner diameter of nozzles and draw dies. However, the **MiSCAN Vision System** and **MPP-NANO** now enable performing scanning measurement using the stylus on holes with a maximum aspect ratio of 17:1.



Maximum aspect ratio: 17:1 (for R500-125-85)



MPP-NANO micro-hole measurement




SCANPAK analysis results




Fine detail contour analysis

Optional CAT1000S software enables nominal scanning measurement and form evaluation of micro V-grooves and rectangular grooves.



Micro V-groove



Creating nominal sections from CAD data (CAT1000S)



SCANPAK design value verification



MiSCAN Vision System



Specifications

Model			MVS Hyper 302	MVS Hyper 404	MVS 404 Apex		
Model No. Order No.*1			MVS-H302P1L-D	MVS-H404P1L-D	MVS-X404P1L-D		
			364-502	364-512	364-511		
Managuring range	Image		300x200x200 mm		400x400x250 mm		
Measuring range	MPP-NANO/SP25M		175x200x200 mm	100x250 mm			
Minimum reading/Scale unit			0.02 μm/Lin	0.1 μm/Linear encoder			
lmage sensor				B&W CCD camera			
Observation unit			Power turret (1X-2X-6X)				
Illumination unit			Co-axial light, transmitted light, PRL (programmable ring light)				
Contact type probe			MPP-NANO/SP25M	SP25M			
		E _{1X} , E _{1Y}	0.8+2L	/1000	1.5+3L/1000		
Measurement accuracy	Image*2	E _{1Z}	1.5+2L	1.5+4L/1000			
		E _{2XY}	1.4+3L	2.0+4L/1000			
[µm]	MPP-NANC	D E _{OMPE}	1.9+4 L/1000		_		
	SP25M	E _{OMPE}	1.9+4L	/1000	2.5+6L/1000		
Scanning accuracy	MPP-NANO		0.6		_		
[µm]	SP25M	MPE _{THP}	2.	5	2.7		
[µm]	MPP-NANO		0.6		_		
	SP25	P _{FTU'MPE}	1.	9	2.2		
Repetitive accuracy [µm]	WIPP-NANC)	0.05	_			
Accuracy guaranteed	Ambient temp		18 - 23 ℃				
temperature	Temperature variation		0.5 °C/1 H and 1 °C/24 H				
Size of stage glass			***		193x551 mm		
Max. mass of workpiece*3			15 kg	30 kg	40 kg		
Dimensions			859x951x1609 mm	27x1778 mm			
Mass (Including machine	e stand)		360 kg	5	79 kg		

^{*1} Accuracy-guaranteed machines conforming to ISO10360-7:2011 are also supported. (Denoted by S at the end of the Order No.)
*2 Image accuracy using a QV-HR 2.5X objective and 2X tube lens.
*3 Except at limits of stage displacement or concentrated loading.

Note: CNC Vision Measuring Systems in this brochure incorporate a main startup system (relocation detection system) that disables operation when an unexpected vibration occurs or the machine is relocated. Be sure to contact your nearest Mitutoyo Sales Office prior to relocating your machine after initial installation.











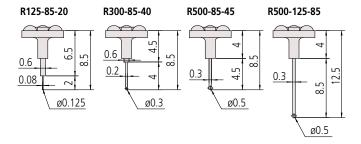


MPP-NANO For MVS-H302

The world's most compact and accurate scanning probe

- Styli as small as a 0.125 mm-diameter are available for scanning measurement of fine-detailed features
- Deep grooves and deep holes can be measured at the maximum aspect ratio of 17:1 (ø500L8.5).
- High accuracy form measurement is enabled by achieving high repeatability: ≤ 0.05 µm (MVS-H302).
- The measuring force is as low as approximately 1 mN. Therefore, it will not scratch or deform the workpiece.
- The stylus can easily be replaced thanks to the magnetic joint connection.
- The stylus observation unit (optional) enables easy positioning of the stylus tip.

	Specifications						
Order No.	02ATX718	02ATX719	02ATX721	02ATX722			
Item name	MPP-NANO stylus, ø125L2	MPP-NANO stylus, ø300L4	MPP-NANO stylus, ø500L4.5	MPP-NANO stylus, ø500L8.5			
Model	R125-85-20	R300-85-40	R500-85-45	R500-125-85			
Nominal tip diameter	125 µm	300 μm	500 μm	500 μm			
Nominal stylus length	2 mm	4 mm	4.5 mm	8.5 mm			
Stem diameter	0.08 mm	0.08 mm	0.2 mm	0.3 mm			
Aspect ratio	16	13.3	9	17			
Tip material	Ruby	Ruby	Ruby	Ruby			



SP25M

Compact, high accuracy scanning probe

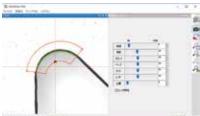
- The highly proven SP25 scanning probe used with 3D measuring machines can be mounted.
- Stylus changer FCR25 (optional) handles multiple styli, including one in the horizontal position, and enables automatic stylus changes.
- Captures the target point in high-accuracy point measurement and centripetal aligning point measurement (optional).





VISIONPAK-PRO (required option)

High-level vision measurement functions are equipped, including a one-click tool that enables easy edge detection; a dual-area contrast tool that automatically recognizes optimal illumination; and filters (morphology filter) that enable highly accurate edge detection.



One-click arc tool




Morphology filter

High-accuracy vision measurement

High-accuracy edge detection is performed using the image obtained by the image sensor.

Programmable power turret

The observation unit uses a high-resolution programmable power turret with high magnification repeatability.




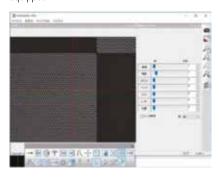



Image auto focus


The auto focus enables non-contact high-accuracy height measurement. Pattern focus enabling focusing on transparent and mirror objects is also equipped.

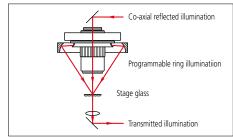


Programmable ring illuminator

A high-function programmable ring illuminator that has the ability to control the irradiation angle and direction is equipped as standard.

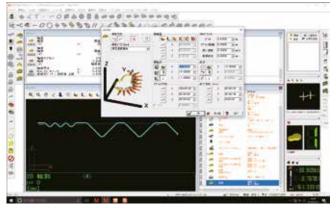




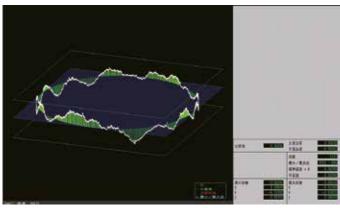


MCOSMOS (required option)

MCOSMOS has long been used in 3D measurement; in addition to size measurement, it offers very powerful geometric tolerancing functions such as linear contour and plane contour evaluations.



MCOSMOS



MCOSMOS flatness drawing

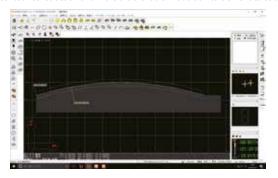






SCANPAK (required option)


Using contour data obtained by the **MiSCAN Vision System**, nominal verification, best-fit contour construction and more are available in addition to element calculation.



CAT1000S (optional)

Using 3D CAD data, section extraction in the nominal scanning or linear and plane contour evaluations are available.





Main options

Objective lens

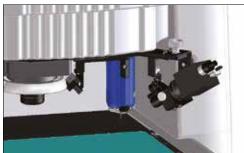


The MiSCAN Vision System uses the main unit controller and software that have long been used in 3D measurement and provides high-level coordinate measurement technology.

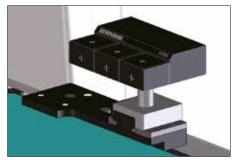
Objective lens		QV-SL0.5X*	QV-HR1X	QV-SL1X	QV-HR2.5X	QV-SL2.5X	QV-5X	QV-HR10X*	QV-10X*	QV-25X*
Order No.		02AKT199	02AKT250	02ALA150	02AKT300	02ALA170	02ALA420	02AKT650	02ALG010	02ALG020
Working distance		30.5 mm	40.6 mm	52.5 mm	40.6 mm	60 mm	33.5 mm	20 mm	30.5 mm	13 mm
PRO model imaging area [(H5) mm × (V5) mm]	Turret 1X	12.54×9.4	6.27×4.7		2.49×1.86		1.42×0.93	0.62×0.47		0.25×0.18
	Turret 2X	6.27×4.7	3.13×2.3		1.24>	0.93	0.62×0.47	0.31×	0.23	0.10×0.07
	Turret 6X	2.09×1.56	1.04×0.78		0.41>	0.31	0.20×0.15	0.10×	0.07	0.04×0.03

^{*} When using a QV-SL0.5X, QV-HR10X, QV-10X or QV-25X objective, partial functional limitations such as insufficient light intensity may occur depending on the target workpiece.

Stylus observation camera unit For MPP-NANO, Order No. 02ATX846A



For FCR25 SP25M Order No. 02ATV887



Order No. 02ATY823

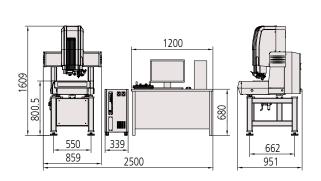
Master ball (ø16) for SP25M
Order No. 02ATY790

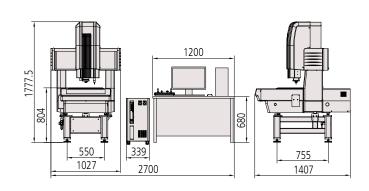
Calibration gauge for MPP-NANO
Order No. 02ATV821

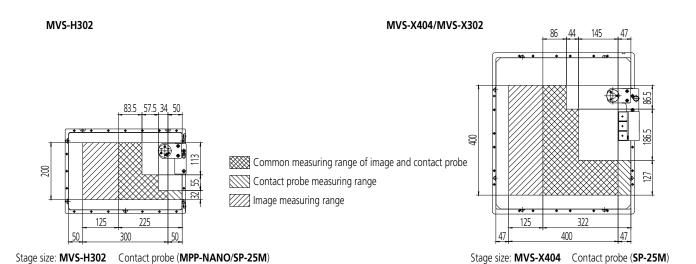
Calibration gauge for SP25M
Order No. 02ATV882

Master ball (ø4) for MPP-NANO

External dimensions and measuring ranges







11



Whatever your challenges are, Mitutoyo supports you from start to finish.

Mitutoyo is not only a manufacturer of top quality measuring products but one that also offers qualified support for the lifetime of the equipment, backed up by comprehensive services that ensure your staff can make the very best use of the investment.

Apart from the basics of calibration and repair, Mitutoyo offers product and metrology training, as well as IT support for the sophisticated software used in modern measuring technology. We can also design, build, test and deliver bespoke measuring solutions and even, if deemed cost-effective, take your critical measurement challenges in-house on a sub-contract basis.



Find additional product literature and our product catalogue

www.mitutoyo.eu

Note: Product illustrations are without obligation. Product descriptions, in particular any and all technical specifications, are only binding when explicitly agreed upon.

MITUTOYO and MiCAT are either registered trademarks or trademarks of Mitutoyo Corp. in Japan and/or other countries/regions. Other product, company and brand names mentioned herein are for identification purposes only and may be the trademarks of their respective holders.



Mitutoyo Europe GmbH

Borsigstraße 8-10 41469 Neuss

Tel. +49 (0) 2137-102-0 Fax +49 (0) 2137-102-351

info@mitutoyo.eu www.mitutoyo.eu